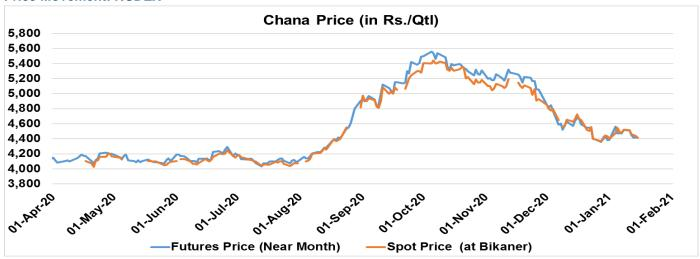




Chana Report 18 January 2021

Price Movement: NCDEX



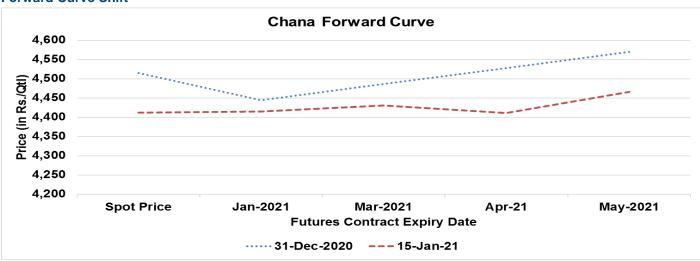
Attribute (Price in Rs./Qtl.)	15-Jan-21	31-Dec-20	% Change	15-Jan-20	% Change Y-O-Y
Futures Price (Near Month)	4,415	4,382	0.8	4,470	-2
Spot Price (at Bikaner)	4,412	4,436	-0.6	4,378	1

Futures Price on NCDEX

Expiry Date	Price (in Rs./Qtl)			Open Interest			
	15-Jan-21	31-Dec-20	% Chg.	15-Jan-21	31-Dec-20	% Chg.	
20-Jan-21	4,415	4,382	1	1,340	31,640	-96	
19-Mar-21	4,430	4,465	-1	34,030	14,930	128	
20-Apr-21	4,411	4,463	-1	1,280	520	146	
20-May-21	4,466	4,497	-1	0	0	0	
18-Jun-21	4,521	0	0	0	0	0	

Futures Prices are of Ex Basis Center. (Bikaner)

Forward Curve Shift



^{**} Forward curves as on December 31st and January 15th are included to show shift in curve with time. (Source: NCDEX)



ARRIVAL STATE WISE

In the marketing year 2020-21 (Apr-Mar), total arrivals of Chana decreased 40% from the same in corresponding period a year ago.

State-Wise (Qty in MT)	This Year	Last Year	% Change from Last Year
	(01/04/2020-16/01/2021)	(01/04/2019-16/01/2020)	
Madhya Pradesh	591,504	1,298,012	-54
Rajasthan	268,488	331,415	-19
Maharashtra	218,523	286,336	-24
Uttar Pradesh	174,429	214,864	-19
Gujarat	135,142	173,787	-22
Karnataka	79,785	73,661	8
Chattisgarh	70,857	145,615	-51
West Bengal	5,205	8,846	-41
Telangana	5,159	7,037	-27
India	1,555,530	2,574,800	-40

Source: Agmarknet

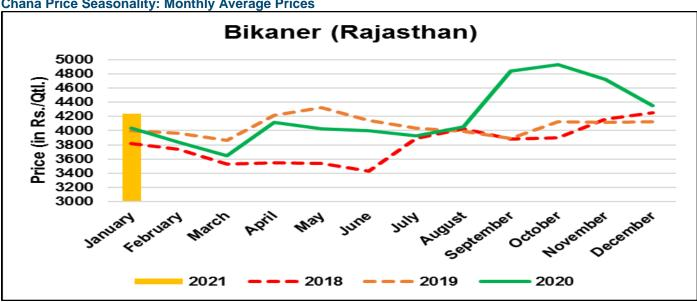
STOCK POSITION: NCDEX

As on January 17,2021

Ocation Quantity (in			
		In Process	
	Unencumbered	Pledged	
Bikaner	4,545	0	0
Jaipur	2,057	0	0
Total	6,602	0	0

Source: NCDEX

Chana Price Seasonality: Monthly Average Prices



Source: Agmarknet (Modal Prices) Jan 21 prices are Average price from January 1 to January 15,2021

Chana State-Wise Coverage (Area in Lakh ha)

State-Wise (Qty in MT)	This Year (2020-21)	Last Year (2019-20)	% Change from Last Year
Madhya Pradesh	26	27	-6
Maharashtra	23	20	14
Rajasthan	21	21	-3
Gujarat	8	4	114
India	109	105	3

Source: Ministry of Agriculture & Farmers Welfare



CHANA DISPOSAL: NAFED on 16.01.2021, NAFED has disposed Chana in following price range:

Commodity	State	Season		Price range	
			Low	High	
Gram	Andhra Pradesh	Rabi 2020		4,604	
	Karnataka	Rabi 2020		4,632	

Major Media News:

- Prices fall below MSP; pulses procurement to begin soon (Source Financial Express)
- Rabi sowing seen headed for record this year (Source <u>Business Line</u>)
- FPOs turn to NCDEX for price protection (Source <u>Business Line</u>)

Highlights:

- NAFED chana auction below MSP
- Apr 1-Jan 16 chana arrivals halves in Madhya Pradesh, Chattisgarh, all-India arrivals down 40%

Legends:

Rs./Qtl- Indian Rupees per Quintal or per 100 Kgs

MT: Metric Tonne

Learn more about NCDEX Institute of Commodity Markets and Research (NICR) at: http://www.nicrindia.com

Connect us on following

Address for Communication:

Avanta Business Center, 12th floor, Ambadeep Building, 14, KG Marg, New Delhi – 110001, India.

Free No: 1800 26 62339

Email: admindelhi.nicr@ncdex.com; helpdesk.nicr@ncdex.com

Registered Office:

Akruti Corporate Park, 1st Floor, Near G.E.Garden, L.B.S. Marg, Kanjurmarg (West),

Mumbai - 400 078. India

Tel: +91-22-66406789; Fax: +91-22-66406899; Toll Free No: 1800 26 62339

Email: askus@ncdex.com

Corporate Identity No. (CIN) of NICR is U74900MH2007NPLC174229.

Disclaimer

This Report is for general information of the recipients. The views and opinions expressed in this document may or may not match the views of the reader. It does not constitute a personal recommendation or take into account the particular investment objectives, financial situations, or other needs of the reader. This document is not intended to be and must not be taken as the basis for any investment or trading decision. It should be noted that the information contained herein is from publicly available data or other sources believed to be reliable. We are not soliciting any action based upon this material. Neither NICR, nor any person connected with it, accepts any liability arising from the use of this document.

.....